

# You can't compound capital you don't preserve.

### Investors faced multiple headwinds in the first half of the year, creating new headaches and questions for portfolios:

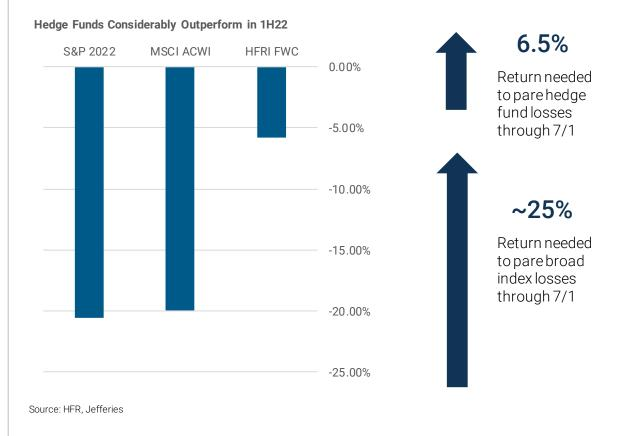
- S&P: Worst 1<sup>st</sup> half since 1970
  What do the last 50 years tell us about what may lie ahead?
- BTC: Biggest monthly drop in June since 2011 How do new asset classes evolve and thrive?
- ESG: First retail outflows since 4Q2018 Will assets continue to moderate?
- GDP: U.S. economy contracts for two consecutive quarters (1Q, 2Q '22)
   Is this 'just' a technical recession?
   Or a "pre-cession..."
- USD: Dollar strengthening creates headaches for emerging markets and some corporates
   How will other central banks respond?
- CPI: U.S. inflation surging to 40 year highs When will inflation pressures ease?
- VOL: Still elevated and hovering near 25
   What could draw the VIX back toward the mean?

## And yet hedge funds reasserted their value proposition - their outperformance has helped facilitate capital preservation

#### **Key Points**

- 2022 has reminded allocators of the value of capital preservation, with funds considerably outperforming benchmarks
- As of July 1, 2022, the HFR FWC Index was down -5.78%, while the S&P was off ~20.6% and the MSCI ACWI also down ~20%
- Investors in these indices needed to bounce back with 25% returns in the back half of the year, whereas hedge fund investors need only recoup ~6.5% to pare losses
- Particularly in an era of rising rates, capital preservation and outperformance is top of mind for allocators

### Performance of Hedge Funds in 2022's Down Market

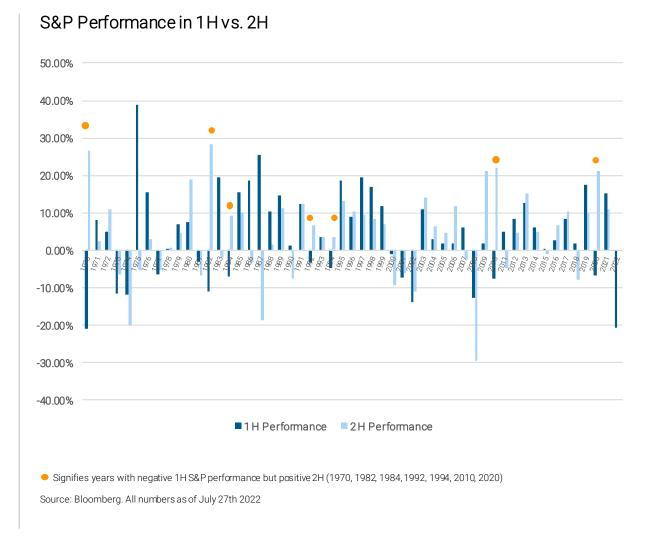


Jefferies

### How are investors thinking about a potential second half rebound?

### **Key Points**

- Since 1970, the S&P has had a down first half 16 times
- In about half of those cases, it reversed in 2H, delivering positive returns. July returned +9%, giving hope the back half of the year could see a rebound.

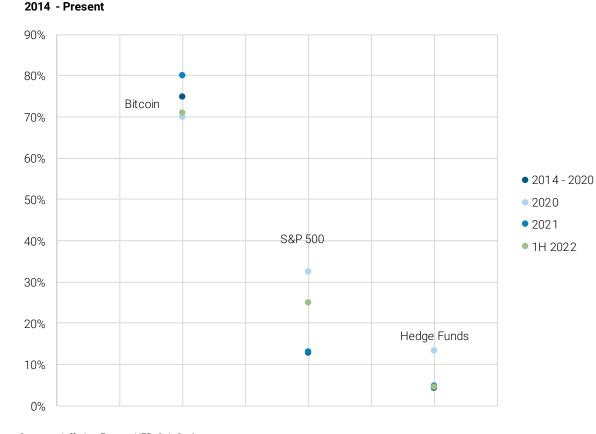


# Navigating volatility is a critical dimension of risk management and investing

### 2022 reminded us how much more volatile some asset classes are than others

- The annualized volatility of BTC (the most liquid cryptocurrency) is elevated over the S&P and hedge funds across nearly all periods
- In some cases, the volatility of BTC can be more than 15 times higher than hedge funds
- Hedge funds are typically half (or lower) the S&P vol

### Annualized Volatility for BTC vs. S&P 500 vs. Hedge Funds



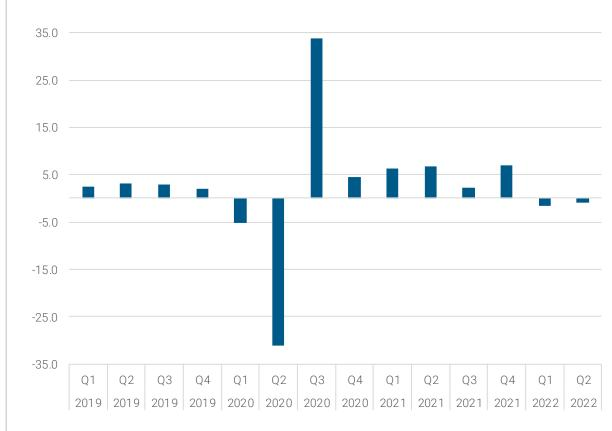
Sources: Jefferies, Factset, HFR, CoinGecko

## GDP: Managers Are Poised to Deal with Potential Recessionary Periods

### **Key Points**

- The U.S. economy contracted for the second straight quarter, establishing one of the criteria for a technical recession
- After shrinking 1.6% in 1Q, the U.S. economy contracted again, falling 0.9% in 2Q
- Yet, the National Bureau for Economic Research (NBER) has not officially declared a recession and all eyes remain on the labor market and other inflationary metrics

### Real GDP: Percent Change from Preceding Quarter



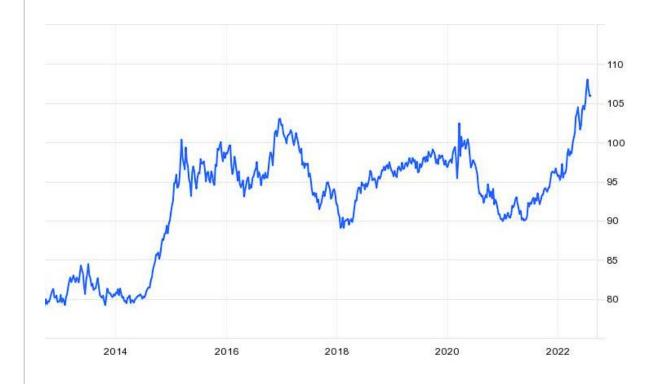
Source: U.S. Bureau of Economic Analysis. Seasonally Adjusted at Annual Rates

# At the same time: Strengthening dollar complicates global economy

### **Key Points**

- The value of the U.S. dollar is as strong as it's been in nearly 20 years
- Growth in multinational corporations and U.S. companies with large international operations creates new complications for earnings – and potential for greater stock dispersion

### U.S. Dollar Index (DXY) 2012 - Present



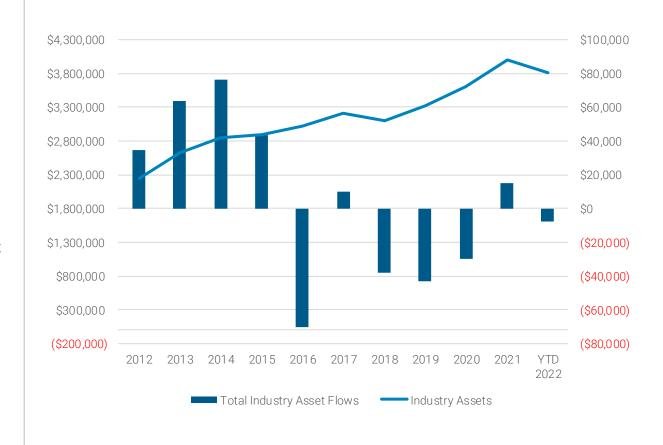
Source: Trading Economics

## Poised for a steady second half of 2022: Hedge funds' organic growth has built durable asset base for alternatives

### **Key Points**

- Hedge funds have created \$700 billion in value since 2018, a 25% expansion
- The industry has become less vulnerable to flow numbers, as these flows (both positive and negative) have accounted for a maximum of ~2% of industry growth or decline in the last decade
- Industry assets peaked at \$4.0 trillion, before declining in the 1H22
- Managers are finding often their next dollar comes from the same place as their last one, with allocators reunderwriting managers they are convicted about
- And more strategic reviews of LP bases and pipelines are leaving managers less vulnerable to concentrated redemption cycles
- This allows managers more stability for managing portfolios in challenging and volatile markets

#### Asset Flows and Industry Asset Growth 2012 - Present



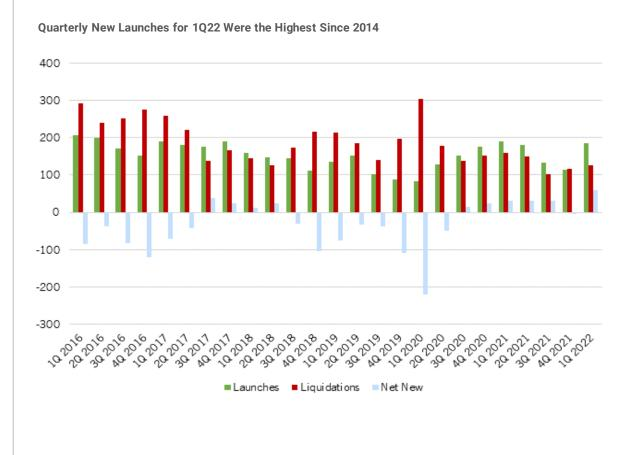
Source: HFR, Jefferies

### Other bullish industry signs: Despite whipsaw markets, appetite to launch remains robust

#### **Key Points**

- With the overall number of funds remaining steady at ~8,200, new entrants continue to emerge
- Net new launches were the highest since 2014
- After competitive war for talent in the last few years, a small but growing number of founders are choosing to go out on their own, reversing the trend of the late 2010s
- This is also indicative of the continued success of existing funds, as they elect to roll out new products
- There is energy and innovation in these new products come to market as allocators look to funds to create products that solve current market needs

#### Net New Launches for 1Q22 Were the Highest Since 2014



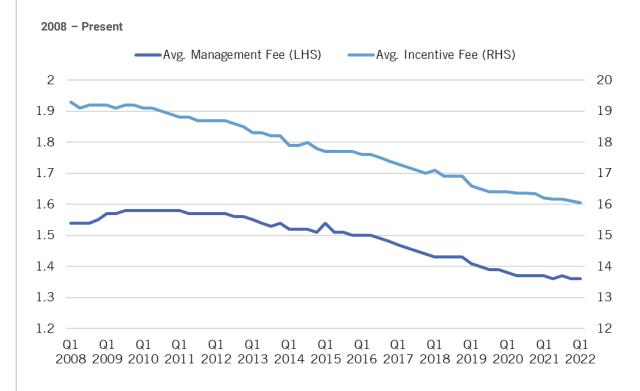
Source: HFR, Jefferies

# And a strong launch environment continues despite fee compression

#### **Key Points**

- Managers have learned to launch more agile, streamlined businesses
- Outsourcing trends have created numerous new ways to structure an emerging manager's operating footprint
- There is a perception that the "costs" of launching a new firm have risen substantially
- But this is not borne out in the robust new launch environment – either by quality or quantity of managers coming to market

### Average Hedge Fund Industry Fees (%)



Source: HFR, Jefferies

# What has the first half of 2022 indicated as the path forward for hedge funds?

#### **Tailwinds**

- In markets experiencing considerable and broad based drawdowns, hedge funds not only performed well, but have materially outperformed
- Broad based index investors need to recoup at least twice and in some cases 5 times more of the upside than hedge fund investors to cover losses and return to their January baseline
- New launches are continuing to come to market in some of the highest volume in years
- Capital preservation has helped reassert the value proposition of hedge funds – you can't compound capital you didn't protect.

#### Headwinds

- Ongoing macro challenges from Russia's invasion of Ukraine to heightened tensions with China and in southeast Asia
- Potentially missing a rebound. The first half's drawdowns and market volatility left many taking down gross and in some cases, moving much more heavily into cash. Managers must now contend with navigating either prolonged down markets or potential rebounds.
- Ongoing skepticism of alternatives funds. Despite the nearly \$4 trillion in the industry – headlines continue to post skepticism given perceived "high fees" or underperformance.
- Yet, anecdotal data seems to suggest allocators want more exposure to alternatives funds, not less.

### Disclaimer & Important Disclosures

#### THIS MESSAGE CONTAINS INSUFFICIENT INFORMATION TO MAKE AN INVESTMENT DECISION.

This is not a product of Jefferies' Research Department, and it should not be regarded as research or a research report. This material is a product of Jefferies Equity Sales and Trading department. Unless otherwise specifically stated, any views or opinions expressed herein are solely those of the individual author and may differ from the views and opinions expressed by the Firm's Research Department or other departments or divisions of the Firm and its affiliates. Jefferies may trade or make markets for its own account on a principal basis in the securities referenced in this communication. Jefferies may engage in securities transactions that are inconsistent with this communication and may have long or short positions in such securities.

The information and any opinions contained herein are as of the date of this material and the Firm does not undertake any obligation to update them. All market prices, data and other information are not warranted as to the completeness or accuracy and are subject to change without notice. In preparing this material, the Firm has relied on information provided by third parties and has not independently verified such information. Past performance is not indicative of future results, and no representation or warranty, express or implied, is made regarding fut ure performance. The Firm is not a registered investment adviser and is not providing investment advice through this material. This material does not take into account individual client circumstances, objectives, or needs and is not intended as a recommendation to particular clients. Securities, financial instruments, products or strategies mentioned in this material may not be suitable for all investors. Jefferies does not provide tax advice. As such, any information contained in Equity Sales and Trading department communications relating to tax matters were neither written nor intended by Jefferies to be used for tax reporting purposes. Recipients should seek tax advice based on their particular circumstances from an independent tax advisor. In reaching a determination as to the appropriateness of any proposed transaction or strategy, clients should undertake a thorough independent review of the legal, regulatory, credit, accounting and economic consequences of such transaction in relation to their particular circumstances and make their own independent decisions.

© 2022 Jefferies LLC